

Thomas Pastor  
Anthony Garcia  
Franza Darby  
Timikeyi Egbuson

# Project 1: Bike to Shelf

# Problem Statement

- Problem: There has been no part made to use as a shelf that the Kenyans have greatly benefited from before. It is unknown how well the design prototype will perform during actual use.
- Goal: To build a universal part to work as a shelf on the bike that is able to hold a sufficient amount of weight.
- Constraints: The design should be low cost and easy to build due to lack of fabrication methods. The materials used to build this must be available in Kenya. It should also be simple to use.

# Customer Needs

- Easily maneuverable and lightweight stand
- Very affordable for those that may not have much money.



# Generated Concepts

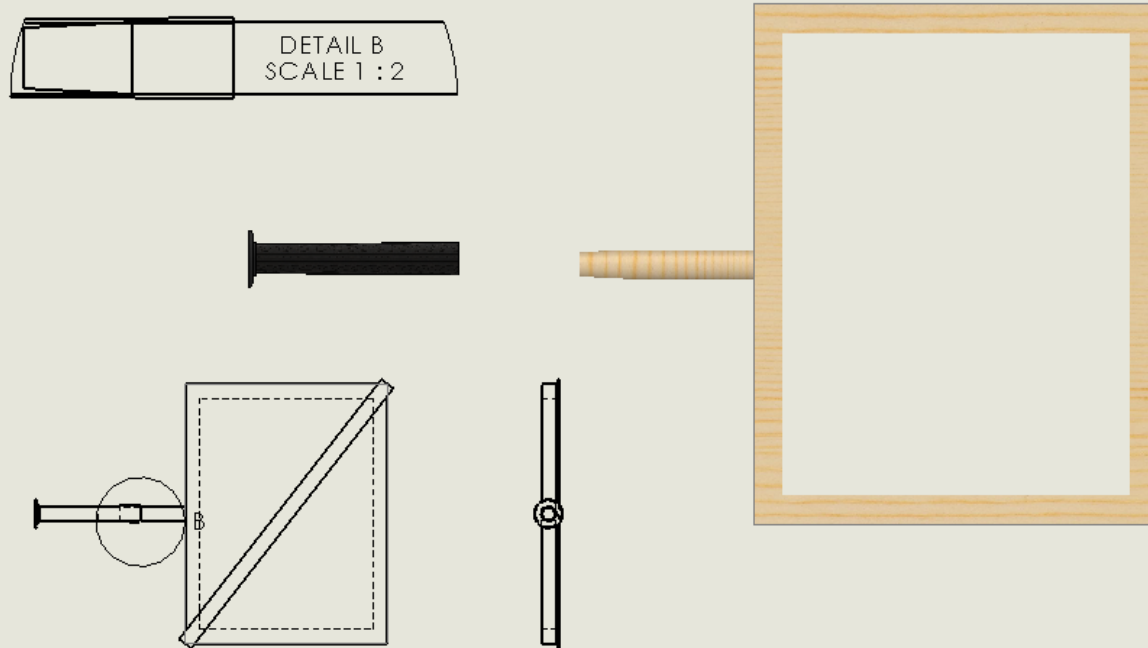
- Shelf via handlebars
- Platform elevated behind rear tire – attached to wheel's bolts
- Laid out table under the motorist



# Selected Concept

- Shelf via handlebars
  - Rectangular shaped platform
  - Lined with 1" high sides
  - Diagonally attached support beam on bottom side
  - Attached to a circular post on one long end
  - Post tapers off on free side
  - Tapered end enters handlebar

# CAD Drawings

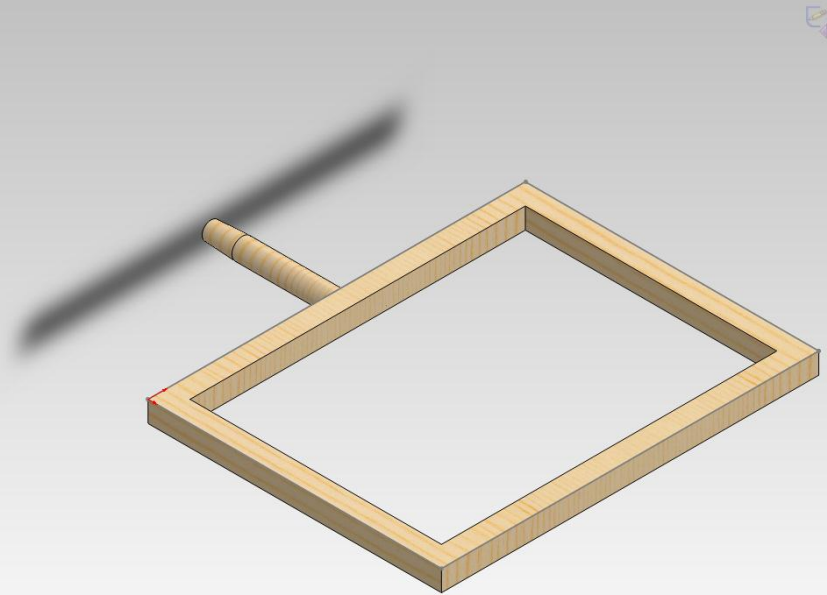



PROPRIETARY AND CONFIDENTIAL  
THE INFORMATION CONTAINED IN THE  
DRAWING IS THE SOLE PROPERTY OF  
<INSERT COMPANY NAME HERE>. ANY  
REPRODUCTION IN PART OR AS A WHOLE  
WITHOUT THE WRITTEN PERMISSION OF  
<INSERT COMPANY NAME HERE> IS  
PROHIBITED.

		UNLESS OTHERWISE SPECIFIED:	NAME	DATE	TITLE:
		DIMENSIONS ARE IN INCHES	DRAWN		
		TOLERANCES:	CHECKED		
		FRACTIONAL ±	ENG APPR.		
		ANGULAR: MAJOR ± BEND ±	MFG APPR.		
		TWO PLACE DECIMAL ±	Q.A.		SIZE DWG. NO. REV <b>AedsgnAssem2</b>
		THREE PLACE DECIMAL ±	COMMENTS:		
		INTERPRET GEOMETRIC TOLERANCING PER:			
		MATERIAL			
NEXT ASSY	USED ON	FINISH			
APPLICATION		DO NOT SCALE DRAWING	SCALE: 1:10 WEIGHT: SHEET 1 OF 1		

# Prototypes (continued)

- Solid Works:



# Photos

---